

# **Power Supply for Mobile Systems**

# Control module with battery holder for modulub modules



#### **Application**

The modules are used for power supply for mobile systems in industrial assembly. They are suitable for electro-mechanical lifting modules or linear actuators with 24 V and rotating modules

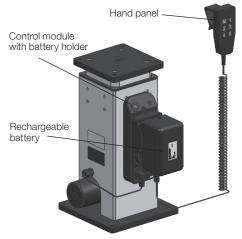
# Fixing and installation

The control module with battery holder can be fixed with two screws M8 to the provided threads in the lifting modules Shop-Floor at the outer profiles.

The supply line of the electrical actuator and the operating element are plugged in at the carrier plate of the control module.

#### Installation example

Single module



#### **Advantages**

- Off-grid power supply
- Microprocessor controlled
- Use in mobile systems
- Compact design
- Long service life
- Modular system with many possible combinations
- High process times by powerful battery
- No downtimes due to rechargeable battery
- Fast charging
- Soft start
- Protective functions: electronic current limitation, overcurrent cut-off, detection of blockades, duty cycle detection
- Deep discharge protection
- Charge warning
- Diagnostic signal
- Controlled positioning in stroke end positions and memory positions

#### Description

A system with different individual components allows a network-independent power supply for electrical lifting modules. A rechargeable battery supplies the drive unit with energy. The battery can be recharged by an external quick battery charger.

To guarantee working without downtime, it is recommended to have a second rechargeable battery.

Control modules with battery holder for a single module are used to control lifting modules.

Various operating elements allow an efficient functionality.

The following modules are required for an operational system:

- Rechargeable battery
- Control module with battery holder
- Operating element
- Quick battery charger
- Lifting module

# Variants

The standard variant provides the functions "up/down" in touch control.

All variants are designed for the operation with lifting modules with **code letter B or I**.

The integrated electronic ensures in combination with the stroke measuring system of the lifting modules a soft start and stop to protect all components.

Also, current limitation and duty cycle limitation help to increase the service life.

Further variants of the control modules with battery holder allow the function of storable intermediate positions, see page 2.

Individually pre-programmed end positions can be requested as a special version.

# moduhub

# Power supply for mobile systems



with single module without synchronism

# Technical data

Voltage 24 V Capacity 5 Ah / 3 Ah

#### Part numbers

Rechargeable battery 5 Ah 3822185
Rechargeable battery 3 Ah 3822186
Quick battery charger
Control module 3821270
with memory function 3821270M

#### Combinable with the modules

Lifting module –
electro-mechanical
as per data sheet M 4.202,
M 4.301, M 4.401, M 4.501
with code letter B or I



• Cart module WMS as per data sheet M 5.101



- Linear actuator –
   electro-mechanical
   as per data sheet L 1.101
   with code letter I
- Electrical operating elements, lines and connectors as per data sheet M 8.203

# Materials

All essential elements are made of shock-resistant plastic to obtain a high robustness.

Control module with battery holder for 2 lifting modules in synchronism see page 3.

#### **Attention**

Rechargeable battery **3822185** (5000 mAh) must not be shipped by air.

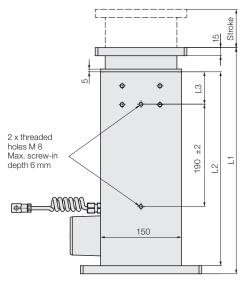
Rechargeable battery **3822186** (3000 mAh) may be shipped by air.

According to UN transport test 38.3.

# Control module with battery holder for modulub modules



#### Installation



Stroke [mm]	<b>L1</b> [mm]	<b>L2</b> [mm]	<b>L3</b> [mm]
200	420	360	60
300	520	460	135
400	620	560	185
500	720	660	235
600	820	760	285

## Description

The control module with battery holder is the key element of the system to which all further components are connected. It is suitable for a lifting module with different force levels / stroke lengths and incremental stroke measuring system. The holder for the rechargeable battery is already integrated in the control module and forms a compact unit for supply and control of the drive module. The control unit in the control module has connections for the lifting module, for one operating element and control signals for optional functions.

#### **Optional function:**

The memory function allows to store up to five height positions. These can be recalled again and again or can be stored again. Thus, ergonomically reasonable working heights can be obtained for different persons or different working heights within one assembly process can be determined. Operation is made via an operating panel that allows to store the height positions as well as to call them. Due to safety reasons, a movement is always made by touch control.

# moduhub

# **Control module** with battery holder



for 1 moduhub module with incremental stroke measuring system 3821270

Part no.

#### Accessories

• Electrical operating elements, cables and connectors as per data sheet M 8.203

# moduhub

# **Control module** with battery holder



with memory function

for 1 *moduhub* module with incremental stroke measuring system

3821270M

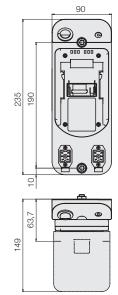
#### Accessories

• Electrical operating elements, cables and connectors as per data sheet M 8.203


#### Technical data Control module

Operating voltage (battery)	25.2 V
Electronic current limitation	8 A
Duty cycle	15%, 1.5 min ON
	•
Protection class	III
Code class	
(in mated condition)	IP 30
Standby	
current consumption	approx. 7 mA
Electrical connections	Plug connection secured by screw
Weight	approx. 700 g

## **Dimensions**



## Application example




Special version, please contact us.

## Fixing and installation

Fixation and installation of the control module can be carried out directly at the lifting module in prepared bore holes.

# Control module and battery holder for 2 modulub lifting modules in synchronism



# Description

The control module is the key element of the system to which all further components are connected.

It is suitable for two lifting modules with different force levels / stroke lengths and incremental stroke measuring system. The system for 2 lifting modules in synchronism uses a battery holder with 1 m or 3 m cable and connector. The control module has connections for 2 lifting modules, for 1 operating element, for a battery holder and control signals for optional functions.

The following modules are required for an operational system with 2 lifting modules in synchronism:

- Rechargeable battery
- Control module
- Operating element
- 2 lifting modules, version G
- Battery holder
- Quick battery charger

# **Battery holder**



Dimensions see page 2.

# **Optional function:**

The memory function allows to store up to five height positions.

These can be recalled again and again or can be stored again. Thus, ergonomically reasonable working heights can be obtained for different persons or different working heights within one assembly process can be determined.

Operation is made via an operating panel that allows to store the height positions as well as to call them. Due to safety reasons, a movement is always made by touch control.

# Fixing and installation

Fixation and installation of the battery holder can Holders for control modules can be requested be carried out directly at a lifting module in prepared bore holes.

During the first start up, the setting mode has to be activated by the user. The control automatically adapts itself to the connected lifting

The process in detail, see operating manual.

#### **Control module**



Dimensions see data sheet M 8.200.

# **Attention**

as a special version.

#### moduhub

# Power supply for mobile systems



with 2 lifting modules in synchronism

#### **Technical data**

Voltage 24 V 5 Ah / 3 Ah Capacity

#### Part numbers

Rechargeable battery 5 Ah 3822185 Rechargeable battery 3 Ah 3822186 Quick battery charger 3822177 Control module Standard 3821416B with memory function 3821416MB Battery holder 3821276L1000 with 1 m cable

3821276L3000 Battery holder with 3 m cable

#### Combinable with the modules

• Lifting module electro-mechanical as per data sheet M 4.202, M 4.301, M 4.401, M 4.501 with code letter G



- Linear actuator electro-mechanical as per data sheet L 1.101 with code letter I
- Electrical operating elements, lines and connectors as per data sheet M 8.203

# Technical data Control module

	Operating voltage (battery)	25.2 V
	Electronic	
	current limitation	10 A
	Duty cycle	15%, 1.5 min ON
	Protection class	III
	Code class	
	(in mated condition)	IP 30
	Standby	
	current consumption	approx. 7 mA
	Electrical	Plug connection
	connections	secured by screw
	Weight	2.5 kg

# Important note

Operation of electrical lifting modules in synchronism see data sheet M 4.005

M 8.201 / 3-20 F

Actual issue see mh.roemheld.com

# Rechargeable battery and quick battery charger



# Capacity of the rechargeable battery

Based on the following diagrams, the possible number of cycles with a completely charged battery (5000 mAh) can roughly be determined. They are presented as a function of the different force levels and stroke lengths using an individually-operated lifting module as an example.

#### Attention!

When using 2 lifting modules in synchronism, the number of cycles determined must be halved. When using the rechargeable battery with 3000 mAh, multiply the number of cycles determined by a factor of 0.67.

Lifting modules for a max. load of 1000 N are not suitable for synchronism.



#### moduhub

# Rechargeable battery

**Part no. 3822185** (5 Ah) **Part no. 3822186** (3 Ah)



#### Description

The rechargeable battery is a Li-lon battery and is used with its 25.2 V and 5000 mAh (alternatively 3000 mAh) for ROEMHELD lifting modules as an energy source. The high capacity in a compact housing allows an efficient and flexible use.

# Important notes

For charging of the batteries exclusively the quick battery charger part-no. **3822177** from ROEMHELD may be used.

# Technical data 3822185

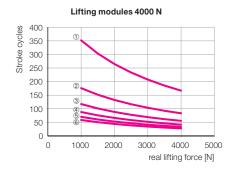
Nominal voltage	25.2 V
Nominal capacity	5000 mAh
Charging current	max. 3A
Operating temperature Charging	10 °C+40 °C
Operating temperature Discharging	0 °C+50 °C
Storage temperature	-20 °C +35 °C
Dimensions (Lx WxH)	135x85x91 mm
Weight	approx. 860 g

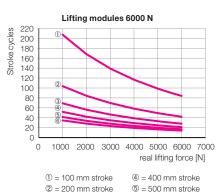
# Technical data 3822 186

Nominal voltage	25.2 V
Nominal capacity	3000 mAh
Charging current	max. 3A
Operating temperature Charging	10 °C+40 °C
Operating temperature Discharging	0 °C+50 °C
Storage temperature	-20 °C+35 °C
Dimensions (Lx WxH)	135x85x91 mm
Weight	approx. 860 g

#### Lifting modules 1000 N 1000 Stroke cycles 900 800 700 600 500 400 0 200 400 600 800 1000 1200 real lifting force [N]







# moduhub Quick battery charger

Part no. 3822177



#### Description

The quick charger is used for recharging the rechargeable battery.

# Technical data Dimensions

Supply voltage	220240 V ± 10 %
Frequency of the	
supply voltage	5060 Hz
Output voltage	9.628.8 V
Charging current	$2.9 A \pm 10 \%$
Power limitation	max. 55 70 W
Charging time for 5 Ah	approx. 2 h
Ambient temperature	
Storage	-20 °C+60 °C
Ambient temperature	
Operation	+5 °C+40 °C
Protection class	II
Code class	IP30
Dimensions (Lx WxH)	152x86x76 mm
Weight	approx. 500 g

#### **Variants**

Quick battery charger for use at 100...120 VAC 50...60 Hz

Part no. 3822182

# Important notes

The battery charger is equipped with a Euro plug. A plug adaptor is country-specific required.

6 = 600 mm stroke

3 = 300 mm stroke